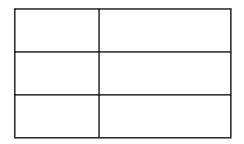
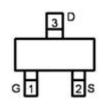


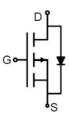


Main Product Characteristics:









SOT-23

Pin Assignments

Schematic Diagram

Features and Benefits:



Description:

Absolute Max Rating:

Symbol	Parameter	Max.	Units

Version : Preliminary





Thermal Resistance

Symbol	Characterizes	Тур.	Max.	Units

Electrical Characteristics

Symbol	Parameter	Min.	Тур.	Max.	Units	Conditions

Source-Drain Ratings and Characteristics

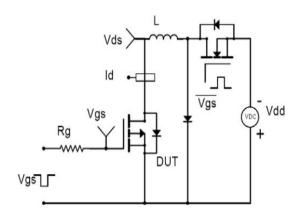
Symbol	Parameter	Min.	Тур.	Max.	Units	Conditions
						G- H

Version : Preliminary

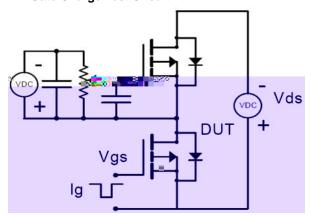


Test Circuits and Waveforms:

EAS Test Circuit:



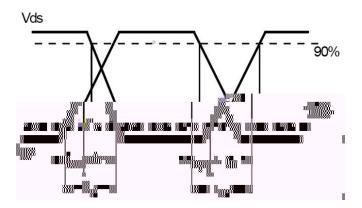
Gate Charge Test Circuit:



Switching Time Test Circuit:



Switching Waveforms:



Version : Preliminary

Notes:









ATTENTION:

Version : Preliminary